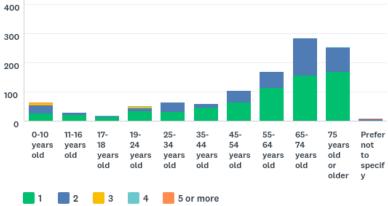
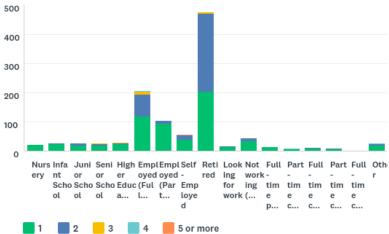
categories. 500 400

Q2 Please indicate the number of people living in your household in the following age





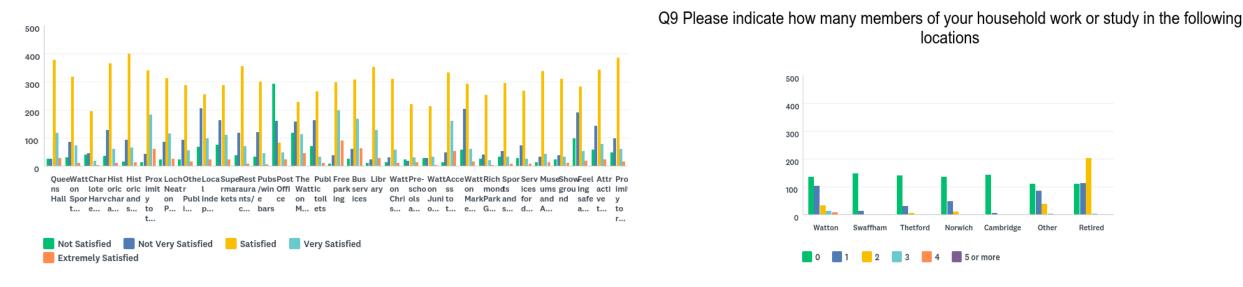


Q6 How important are the following features/services to your quality of life in Watton.



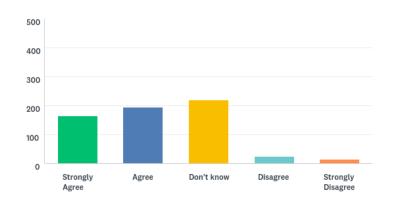
Q4 Please indicate the numbers in your household in full-time education or engaged in each of the following employment categories.

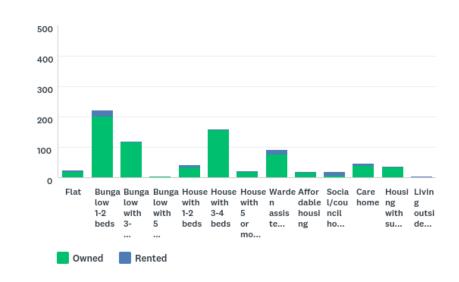
Q7 How satisfied are you with the following features/services in Watton

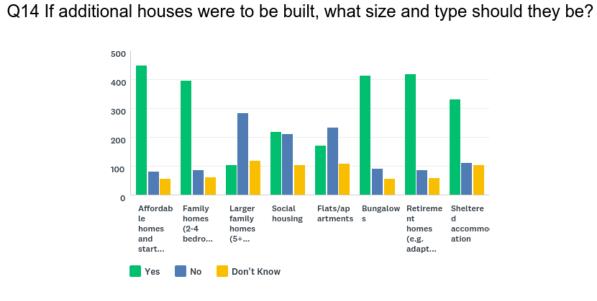


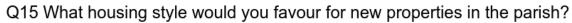
Q12 FUTURE: What type of housing will your household require in the next ten years?

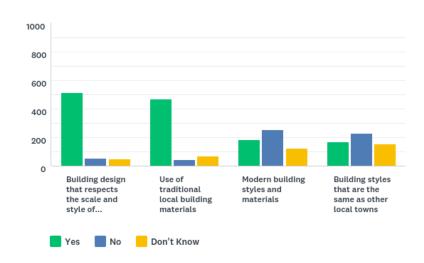
Q10 Would you like to see a 6th Form College or Further Education Facility in Watton?



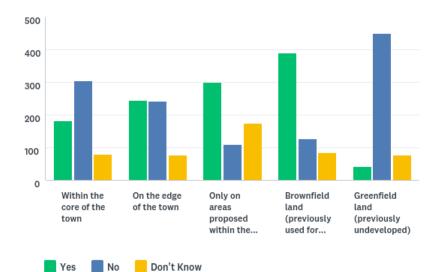




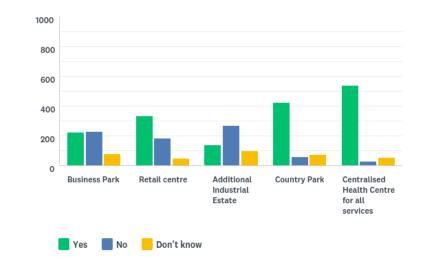




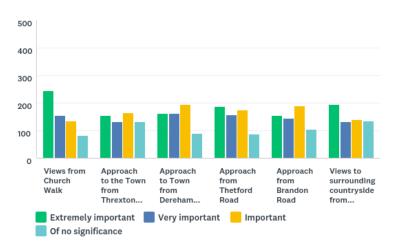
Q16 If new homes should be built, where should they be located?

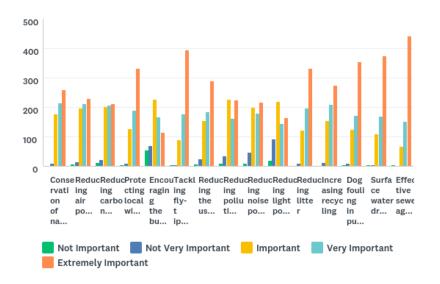


Q18 What other type of development would you like to see in Watton

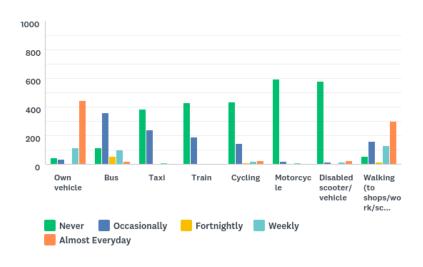


Q19 Watton is a Market Town set in a rural landscape. Which of the views or approaches to or from the Town that maintain its rural setting are important to you?

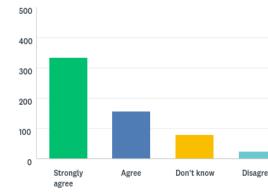





Q26 How often does your household use the following?



Q32 Thinking about yourself or a close relative would you wish to be cremated when you die?



Q20 How important do you consider the following environmental factors?



Q35 Do you think any new Cemetery should have any of the following specially designated areas?

